Dagmar Kruskova



6 STEPS TO START DRAWING

for total beginners



ABOUT ME & YOU

Hi, my name is Dagmar, and I love drawing, painting, and creativity. I enjoy creating, and I'm very happy when the people around me are creative too.

So here's a very simple guide to help you start drawing again. You'll begin right from the basics: with lines.

Grab your pencil, find a quiet place and start drawing.


Soon, you'll rediscover your creative spirit and regain your forgotten ability to pursue your dreams and be as playful as the child you once were.

So see you there!

DAGMAR K.


PENCIL. PAPER. ERASER

ALL YOU NEED RIGHT NOW IS PAPER. A PENCIL. AN ERASER. AND A BIT OF TIME AND YOUR SPACE.




LINES

DROP YOUR PENCIL AND START WITH LINES. PLAY AROUND AND VARY THE PRESSURE



Play video here: https://youtu.be/s5Rxi9flL4k

HERE YOU DRAW YOUR LINES

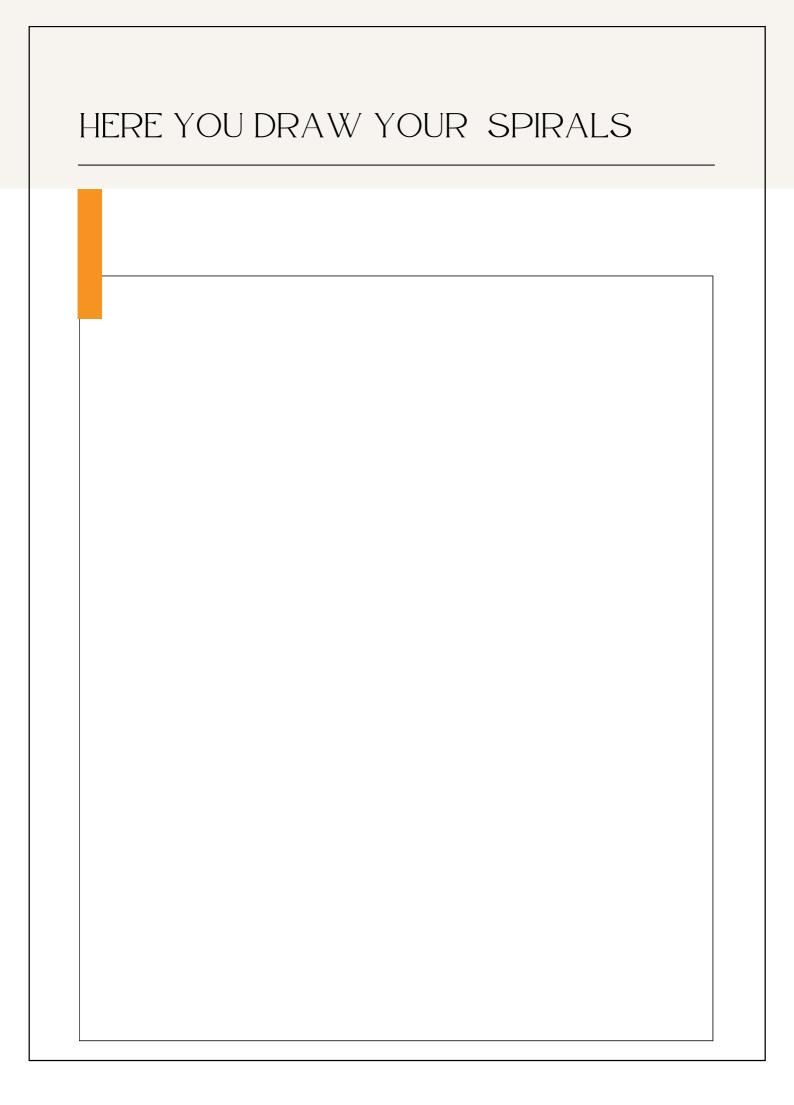


SPIRALS, OVALS

PLAY WITH THE MOBILITY OF YOUR HAND. DRAW AS MANY SPIRALS AS YOU CAN. THEN. START WITH OVALS. CREATE LINES WITHOUT INTERRUPTION




Play video here: https://youtu.be/pdj1sn1ls8Y

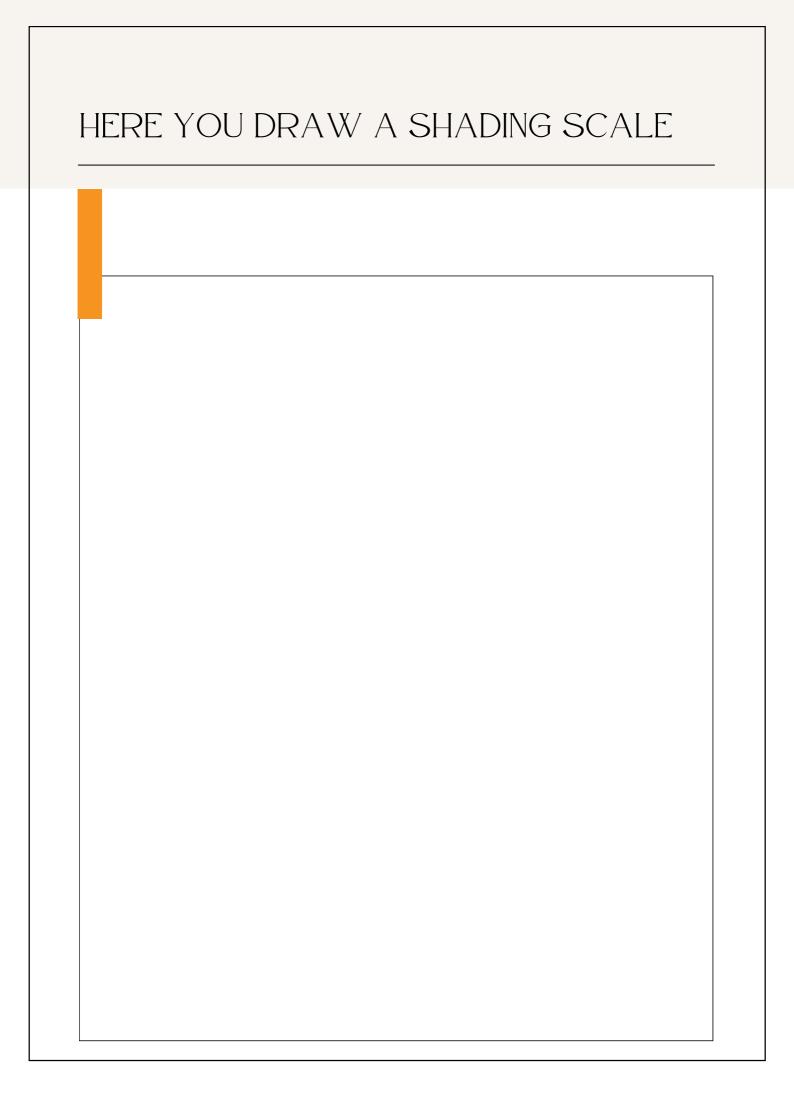


SHADOWS

CREATE YOUR "50 SHADES OF GREY" JUST WITH YOUR PENCIL



Play video here: https://youtu.be/9uqtQ-yk2cA

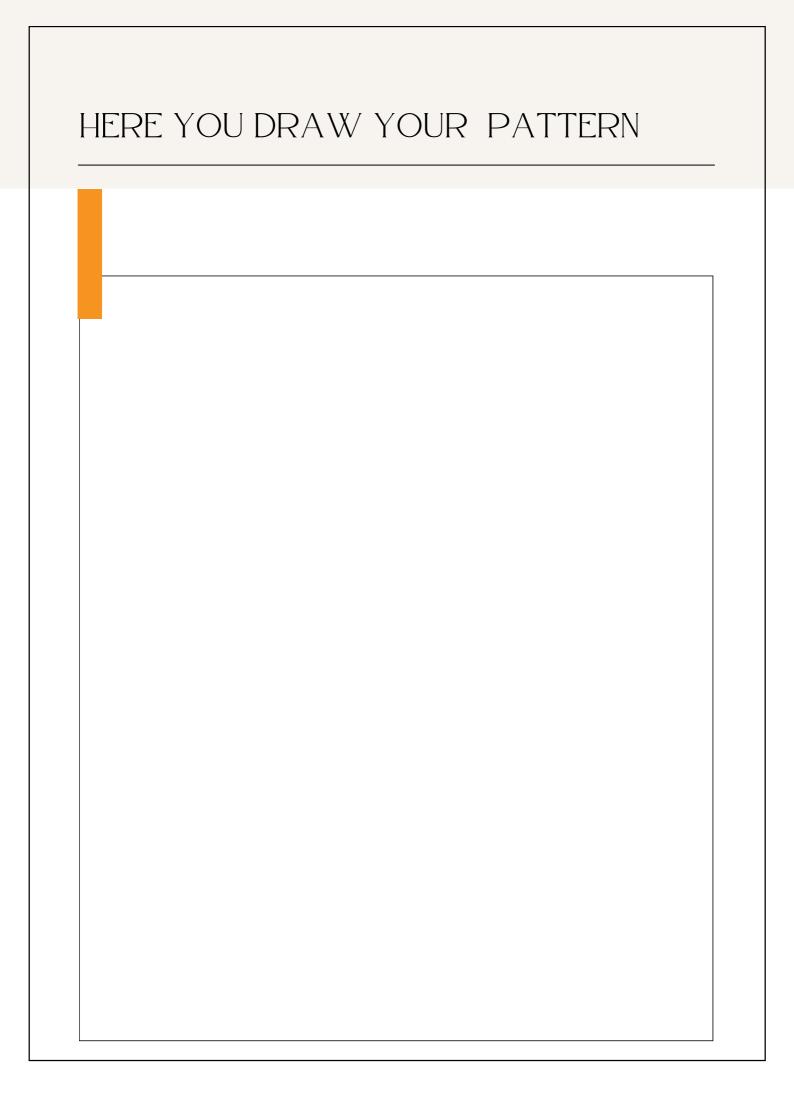


SIMPLE SHAPES

PLAY WITH SHAPES. REPEAT. CHANGE. COMBINE. CREATE YOUR OWN PATTERN




Play video here: https://youtu.be/rXQMpsVsBVE

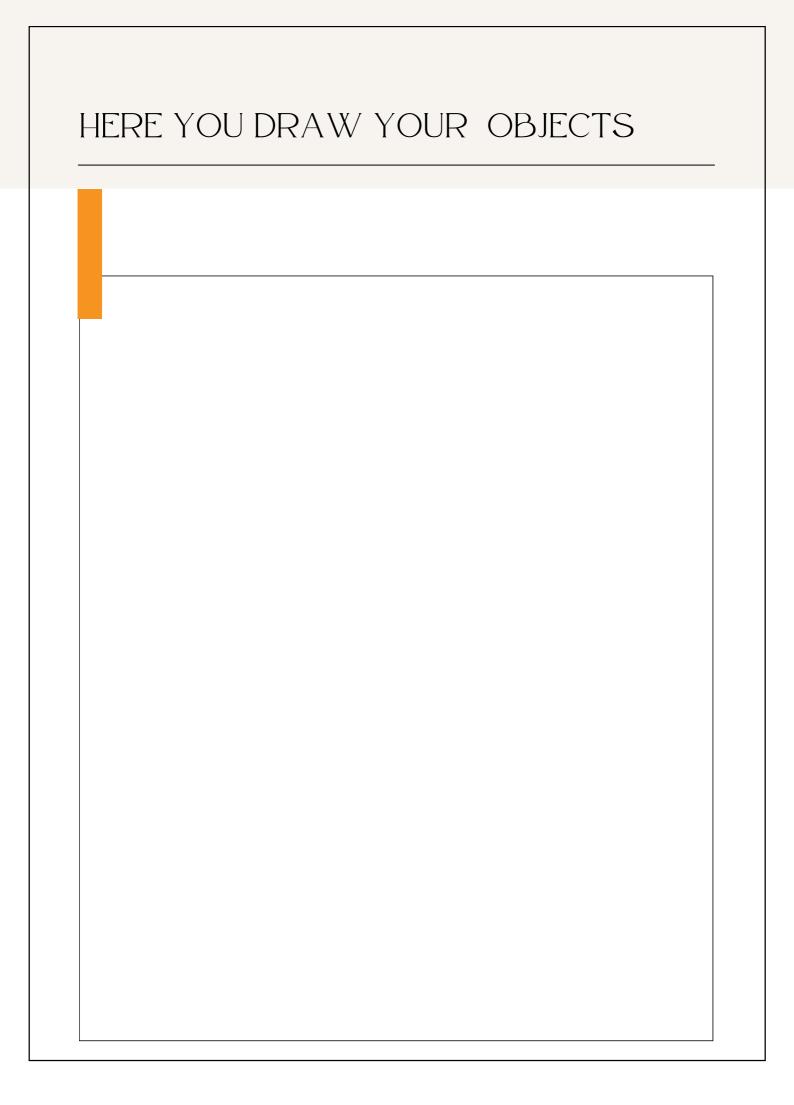


SIMPLE OBJECTS

DRAW YOUR OBJECTS FREELY. DON'T BE TOO PRECISE, ENJOY THE GAME.




Play video here: https://youtu.be/SZRQRRCaxpc

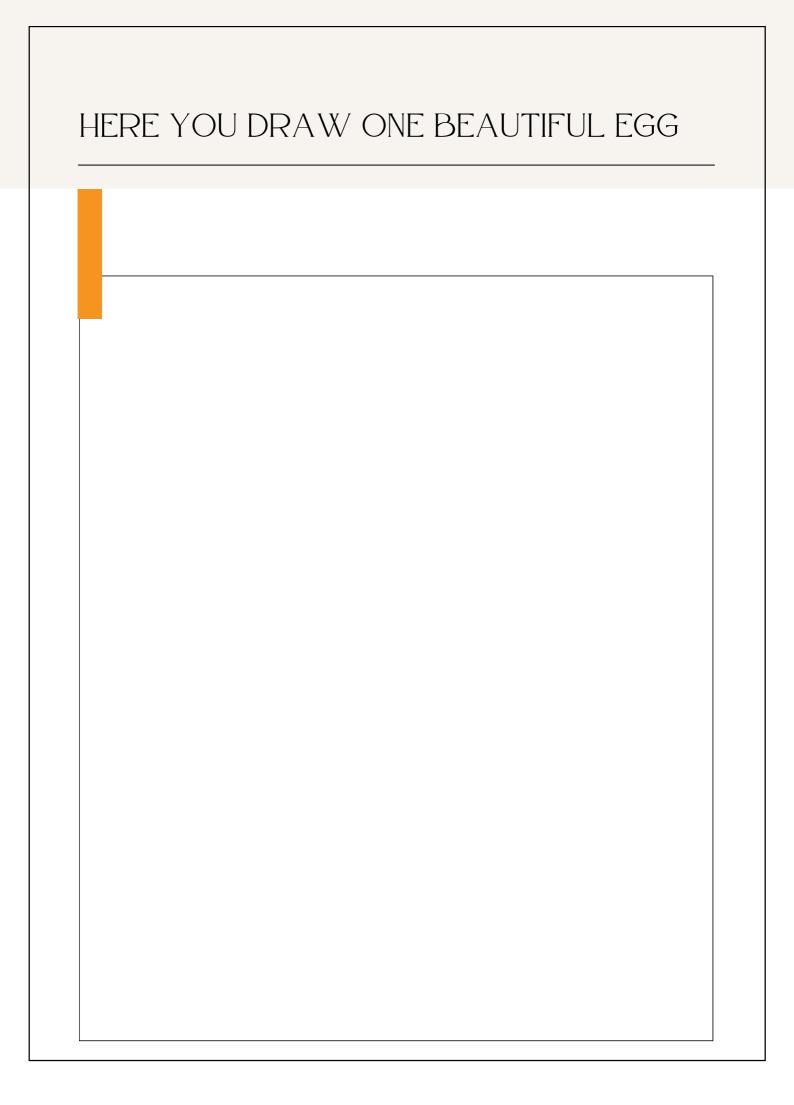



FIRST REAL OBJECT

DRAW AN EGG. CONCENTRATE AND BREATHE. DRAW IT MULTIPLE TIMES. THEN DRAW A LARGER ONE. ADD SHADING AND PATTERNS.



Play video here: https://youtu.be/GUZN4a00y61





DO YOU WANT MORE DRAWING?

Write me about it!

What you have learnt here?
Was it helpful?
Do you like drawing now?
What else do you want from drawing?

WWW.DAGMARSTUDIO.DK